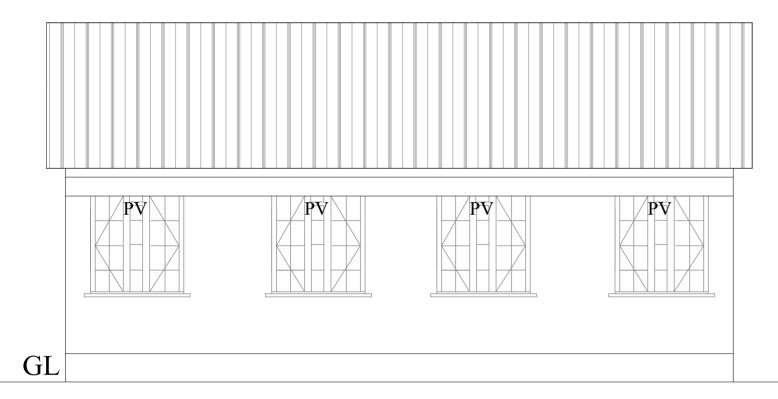
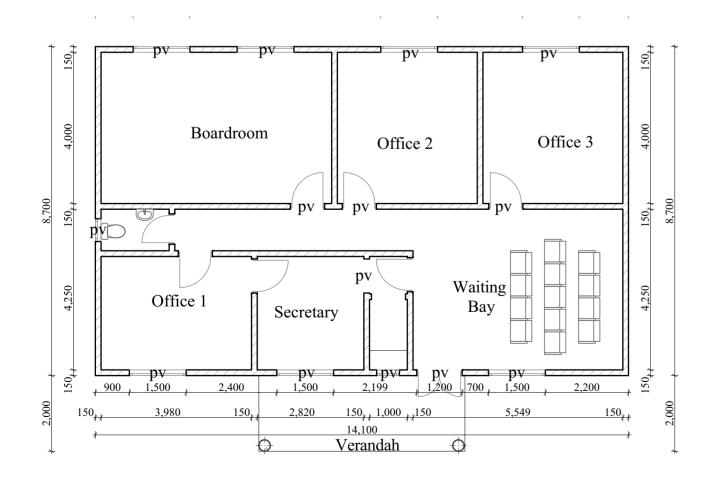


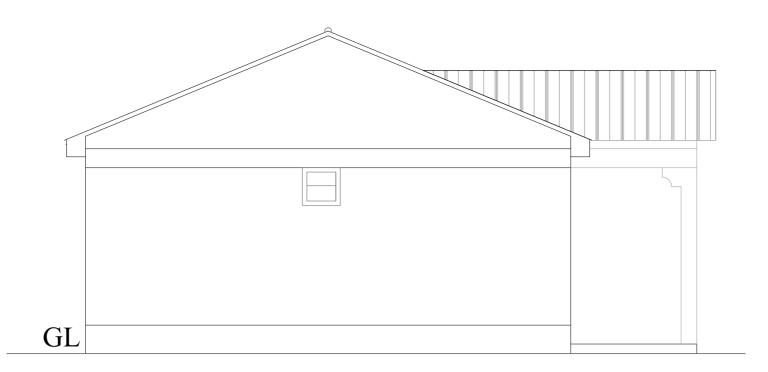
FRONT ELEVATION



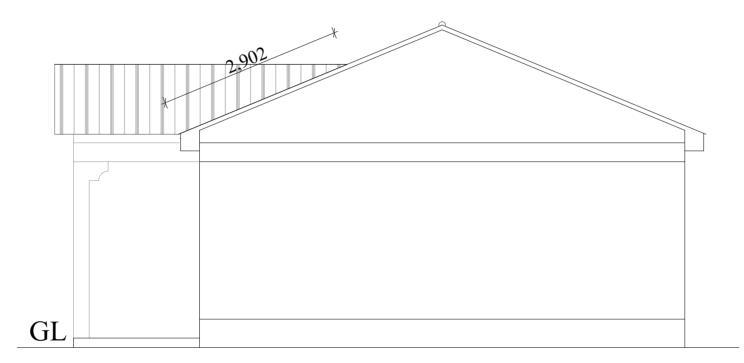
BACK ELEVATION



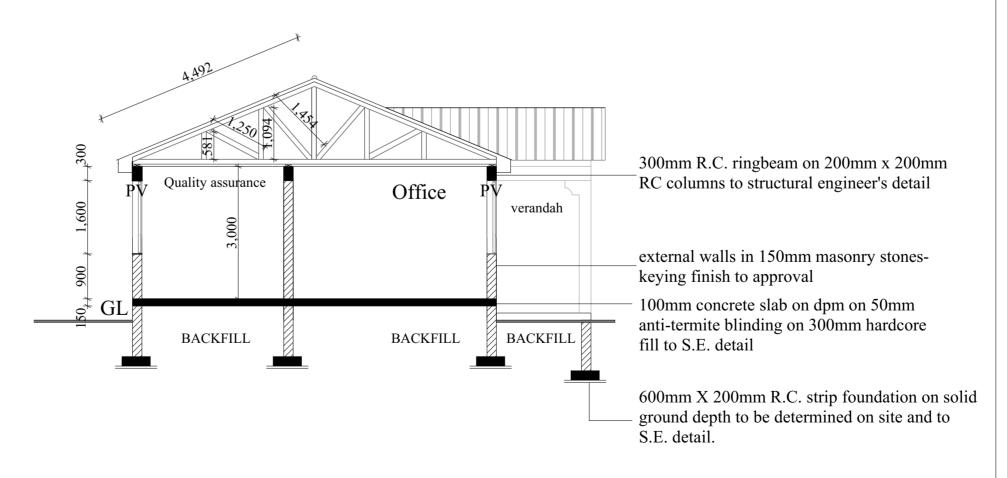
FLOOR PLAN



SIDE ELEVATIONA



SIDE ELEVATION B



SECTION X-X

GENERAL NOTES

- 1. All dimensions are in millimetres unless otherwise stated.
- 2. Contractor to cross check dimensions before comencing construction and any descrepancy to be reported to the Architect for clarification.
- 3. All Structural work to Structural Engineer's Details
- 4. All walls less than 200mm thick to be reinforced with hoop iron at alternate courses.
- 5. All drainage and plumbing works to comply with MOH and Local Authority's requirements
- 6. All drainage pipes passing under buildings and driveways to be encased in 150mm concrete surround.
- 7. All finishes to the satisfaction of the owner
- 8. 1000gauge polythene sheeting and anti-termite treatment to be provided under ground conc. floor slab.
- 9. All svps are 100mm pvc
- 10. Provide permanent ventilation above all doors and windows except bathroom and toilet doors
- 11. All works to the approval of the local authority

CONSULTANTS

SAMBURU COUNTY GOVERNMENT DEPARTMENT OF PUBLIC WORKS & TRANSPORT. SIGNATURE...... DATE.....

Proi

PROPOSED WARD OFFICE BLOCK.

drw title

SCHEME DESIGN

client

SAMBURU COUNTY ASSEMBLY.

drawn

COUNTY ARCHITECT

checked

drw. no.

COUNTY ARCHITECT

job no.

Date

FEB 2021

Scale

1: 200

02